ا**لبنك التجاري للخدمات المالية (ذ.م.م.)** ص.ب ٢٣٢٣، الدوحة، قطر هاتف: ٩٧٢٢ ع٩٧٤ + فاكس : ٩٧٧٨ ع٩٤٤ ع٩٧٨+



October 30, 2022

#### **GLOBAL MARKETS**

Indices	Closing_	Cha	nge	Perforn	nance
indices	Level	Value	(%)	MTD (%)	YTD (%)
Global					
S&P 500	3,901.1	93.8	2.5	8.8	(18.2)
Dow Jones Ind. Average	32,861.8	828.5	2.6	14.4	(9.6)
Nasdaq 100	11,546.2	354.6	3.2	5.2	(29.3)
FTSE 100	7,047.7	(26.0)	(0.4)	2.2	(4.6)
DAX 30	13,243.3	32.1	0.2	9.3	(16.6)
CAC 40	6,273.1	29.0	0.5	8.9	(12.3)
BIST 100	3,879.0	(55.5)	(1.4)	22.0	108.8
Nikkei	27,105.2	(240.0)	(0.9)	4.5	(5.9)
Hang Seng	14,863.1	(564.9)	(3.7)	(13.7)	(36.5)
Shanghai Composite	2,915.9	(67.0)	(2.3)	(3.6)	(19.9)
BSE Sensex	59,959.9	203.0	0.3	4.4	2.9
GCC					
QE Index	12,262.3	54.7	0.5	(3.4)	5.5
Saudi Arabia (TASI)	11,709.5	(89.3)	(0.8)	2.7	3.8
UAE (ADX)	10,286.9	(9.4)	(0.1)	5.5	21.2
UAE (DFM)	3,349.3	(17.7)	(0.5)	0.3	4.8
Kuwait (KSE)	7,231.1	(9.8)	(0.1)	1.8	2.7
Oman (MSM)	4,401.1	(2.2)	(0.1)	(2.8)	6.6
Bahrain (BAX)	1,863.7	4.2	0.2	(1.0)	3.7
MSCI GCC	757.2	(0.9)	(0.1)	2.4	2.4
Dow Jones Islamic	4,751.7	63.5	1.4	5.2	(26.4)
Commodity					
Brent (USD/bbl)	95.8	(1.2)	(1.2)	8.9	23.1
WTI (USD/bbl)	87.9	(1.2)	(1.3)	10.6	16.9
Natural Gas (USD/mmBTU)	5.7	0.5	9.6	(16.0)	52.4
Gold Spot (USD/t oz.)	1,639.6	(21.1)	(1.3)	(1.4)	(10.3)
Copper (USD/lb)	3.5	(0.2)	(4.4)	0.7	(22.2)
Source: Refinitiv Eikon					

## **QATAR MARKET OVERVIEW**

P/E P/B Dividend Value Traded (x) (x) Yield (%) (USD mn)		GCC Fundamentals
13.8 1.5 3.6 176.9	13.8	Qatar All Share
13.7 1.5 3.7 158.8	13.7	DSM 20
18.2 2.8 2.9 1,829.9	18.2	Saudi Arabia (TASI)
21.3 2.9 2.0 359.4	21.3	UAE (ADX)
9.3 1.1 3.2 76.7	9.3	UAE (DFM)
12.6 1.7 2.8 159.4	12.6	Kuwait (KSE)
12.0 0.8 4.8 2.2	12.0	Oman (MSM)
7.1 1.0 0.0 0.5	7.1	Bahrain (BAX)
9.3     1.1     3.2       12.6     1.7     2.8       12.0     0.8     4.8	9.3 12.6 12.0	UAE (DFM) Kuwait (KSE) Oman (MSM)

Source:	Refinitiv	Eikon

Qatar Trading Activity	Close	1D Ch	ange	Perforn	nance	Vol.	P/E	
	Price	Value	(%)	YTD (%)	YoY (%)	('000)	TTM	
Top Gainers								
MANNAI CORP	7.4	0.7	10.0	55.2	52.5	2,389.9	74.9	
QA GEN INS & RINS	1.9	0.2	9.4	(0.2)	(7.0)	0.8	23.5	
QA CINEMA & FI	3.4	0.3	8.7	(2.9)	(4.3)	0.9	87.1	
AAMAL HOLDING	1.2	0.1	6.0	6.1	5.4	762.9	20.5	
QATAR NAVIGATI	10.5	0.5	5.4	37.5	38.4	1,728.4	13.0	
Top Losers								
QATAR INS CO	2.2	(0.1)	(6.3)	(21.8)	(12.2)	3,410.3	12.0	
DOHA INS CO	2.0	(0.0)	(1.9)	5.4	4.3	9.9	10.9	
QA GAS TRANSPO	4.1	(0.1)	(1.7)	22.7	24.6	2,922.1	15.1	
DOHA BK LTD	2.2	(0.0)	(1.1)	(31.3)	(23.7)	6,386.9	9.2	
INMA HOLDING	5.5	(0.0)	(0.8)	38.3	12.5	372.8	27.7	

Source: Refinitiv Eikon; Note: Prices are in local currency.

#### **MARKET COMMENTARY**

#### Global

A robust, broad-based rally sent Wall Street to a sharply higher close on Friday as encouraging economic data and a sunnier earnings outlook fueled investor risk appetite ahead of next week's much-anticipated two-day policy meeting of the Federal Reserve. The DJIA rose 2.6%, the S&P 500 gained 2.5% and the Nasdaq 100 added 3.2%.

European shares closed higher, as upbeat cues from Wall Street helped offset early losses emanating from weaker commodity prices and mixed earnings reports, the pan-European STOXX 600 index rose as the session wore on, closing up 0.1% at a fresh five-week high.

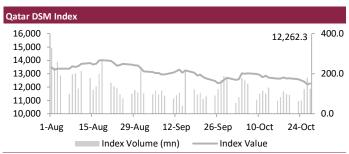
Japan's Nikkei share index lost 0.9% as weakness on Wall Street and some poor domestic earnings results took a toll on sentiment, although the benchmark index managed to protect its first weekly gain in three. China stocks fell, as COVID-19 flare-ups added to concerns of a dim economic outlook, amid fears that growth will be sacrificed for ideology-driven policies under President Xi Jinping's new leadership team.

#### GCC

Stock markets in UAE ended lower on Friday as oil prices fell after top crude importer China widened its COVID-19 curbs. Saudi Arabia's benchmark index finished 0.8% lower, with Retal Urban Development Co retreating 4.3% and Saudi National Bank tumbled 6.3%. Dubai benchmark index eased 0.5%, weighed down by its real estate stocks. In Abu Dhabi, the index dropped 0.1%, pressured by a 0.5% dip in the First Abu Dhabi Bank.

#### Oatar

Qatar's benchmark index surged 0.5%, boosted by Mannai Corporation up (10%) and Qatar General Insurance & Reinsurance (+9.4%) were the top gainers of the day. Out of the 47 traded stocks, 34 advanced, 11 declined and 2 remained unchanged. Total traded volume in the market was lower than the previous trading session. The Transportation index up 1.2% and the Real Estate index advanced by 1.1% while the Insurance index was down 4.3%.



Source: Refinitiv Eikon

Closing Level	1D Change (%)
5,098.4	0.7
8,597.4	0.3
4,347.8	0.7
2,389.2	(4.3)
1,816.1	1.1
1,341.6	0.3
4,652.1	1.2
	5,098.4 8,597.4 4,347.8 2,389.2 1,816.1 1,341.6

Qatar Trading Summary	Buy (%)	Sell (%)
Qatari Individuals	29.9	24.9
Qatari Institutions	22.2	27.4
Qatari – Total	52.1	52.3
Foreign Individuals	15.1	12.5
Foreign Institutions	32.9	35.2
Foreign – Total	47.9	47.7

Source: Qatar Exchange

Tel: +974 4449 5522 Fax: +974 444 19578 **البنك التجاري للخدمات المالية (ذ.م.م.)** ص.ب ٢٣٣٣، الدوحة، قطر هاتف: ٩٧٢٢ ع٩٧٤ + فاكس: ٩٧٧٨ ع٩٤٤ ع٩٧٨+



October 30, 2022

## **GLOBAL NEWS**

- ▶ The US' economy rebounded strongly in the Q3, despite a shrinking trade deficit, but the data overstated the country's economic health because domestic demand was the weakest in two years because of the Federal Reserve's aggressive interest rate hikes. (Source: Reuters)
- Sales of freedom gas in the US are on track to break volume and earnings records in 2022, but the stellar short-term gains for exporters may have long-term implications for the entire US energy sector due to higher natural gas prices. (Source: Reuters)
- The European Union said that it hopes to sign an energy MoU with Argentina soon, as the region seeks to address energy supply issues caused by Ukraine's conflict. (Source: Reuters)
- Germany avoided recession in the Q3 with unexpected growth, but the economy remained choppy as high inflation fueled by a painful energy standoff with Russia surged, according to data. (Source: Reuters)
- The BoJ kept its ultralow interest rates unchanged, bucking a global trend of monetary tightening as it tries to navigate what it sees as a temporary cost of living crisis amid higher commodity prices and a weak JPY. (Source: Mainichi)
- Japan will spend JPY 29.1tn (USD 199bn) as part of an economic package unveiled, which includes measures to alleviate the pain of accelerating inflation and lift the economy out of the doldrums amid COVID-19, Russia's war against Ukraine, and a weaker JPY. (Source: Mainichi)
- According to experts, China is expected to better align domestic economic agendas with the concerns and interests of foreign investors to further unleash the potential of foreign investment for driving highquality development. (Source: China Daily)
- According to a decision made at the State Council executive meeting, China will continue to effectively implement the policy package for economic stabilization, as well as follow-up policies, to further promote economic recovery and growth. (Source: China Daily)
- President Recep Tayyip Erdoan stated that Turkey discovered 540bn cubic meters of natural gas reserves in the Black Sea and that the nation will soon share the joy of good new news in energy. (Source: Daily Sabah)

### **GCC NEWS**

- Profits at Emirates NBD increased by 25% in the first 9M-22, approaching the level reported for the entire year of 2021. Profit in the Q3 was exceptional, at AED 3.8bn, up 51% YoY and exceeding USD 1bn equivalent. Another record quarter for retail lending and customer transactions, combined with improved margins, drove revenue up 31% YoY. (Source: Zawya)
- ▶ The Dubai Financial Services Authority and the Bangladesh Securities and Exchange Commission have signed a MoU to foster open dialogue and the exchange of information between the two authorities to fulfill their respective regulatory mandates. (Source: Zawya)
- With the launch of Prypto, a revolutionary proptech startup, Amira Sajwani, a leading UAE real estate businesswoman and entrepreneur, plans to create a new category-defining business and raise the bar for how people experience property dealings. (Source: Trade Arabia)
- Eight Lines Holding Investments sold AMANAT Holdings a 60% stake in Human Development Company for SAR 220.3mn (USD 58.7mn). The initial transaction value is SAR 220.3mn, with a contingent consideration of SAR 47.1mn, according to the Dubai-based private equity firm. (Source: Zawya)
- As part of its plans to transform into an investment company, Dubaibased insurer AMAN will sell its life insurance portfolio to Abu Dhabi

- National Takaful Company. AMAN is also in talks with Dubai-based Salama to sell a portion of its family takaful, medical, and general portfolios, it was revealed earlier this month.
- Multiply Group of Abu Dhabi said it will continue to acquire cashgenerating assets to support its growth strategy, following the company's best performance since its listing late last year. Net profit for the Q3 reached AED 9.29 (USD 2.5bn), compared to a total of AED 462.2mn for the previous two quarters. (Source: Zawya)
- Borouge, an Abu Dhabi-based major petrochemical company, has partnered with Ravago, a global leader in recycling polyolefin raw materials, to produce and market sustainable solutions throughout the MENA region. (Source: Trade Arabia)
- Masdar, Abu Dhabi's renewable energy company, has opened a new office in Saudi Arabia in preparation for the upcoming tender for wind and solar projects by the Saudi Power Procurement Co. (Source: Zawya)
- At the Future Investment Initiative in Riyadh, the Royal Commission of AlUla and US technology behemoth IBM signed an agreement to assist in the implementation of AlUla's Smart City policy. (Source: Trade Arabia)
- The Public Investment Fund of Saudi Arabia has announced the launch of its Local Content Growth Programme, which aims to leverage PIF spending to catalyze the development of large-scale, competitive, and innovative sectors and industries in Saudi Arabia. (Source: Trade Arabia)
- The Oman Investment Authority announced its investment in the American company Ascend Elements, which specializes in recycling lithium-ion batteries used in electric vehicles; this is an embodiment of efforts to enhance the portfolio of generations to achieve financial sustainability. (Source: Oman Observer)
- The Oman Power and Water Procurement Company, the Sultanate of Oman's sole procurer and off taker of electricity and water capacity, has begun the procurement process for a second large-scale solar photovoltaic project at Ibri in the country's northwest. (Source: Oman Observer)
- BK announced its financial results for the 9M-22, which included the Q3-22, The bank earned a net profit attributable to owners of BHD 14mn in the Q3-22, up from BHD12.4mn in the same period last year, a 12.9% increase. (Source: Gulf News)
- According to a NBK report, Kuwait's population increased by 1.8% as of Q2-22 compared to the end of 2021, the first increase recorded at the level of citizens and expatriates alike since 2019. Kuwaiti nationals' employment rates increased dramatically over the last year, owing to an increase in job opportunities provided by the private sector. (Source: Zawya)

## **QATAR NEWS**

- Mazaya Qatar Real Estate Development released its interim financial statement for the 9M-22 and reported a net profit of QAR 32.192mn, a 115% increase over the previous year's figure of QAR 14.935mn. (Source: The Peninsula)
- Alkhaleej Takaful Insurance Company, a Qatari public shareholding company, increased its net profit by 6.6% to QAR 46.005mn in the first 9M-22, compared to QAR 43.146mn in the same period last year. (Source: The Peninsula)
- The volume of real estate trading in sales contracts registered with the Ministry of Justice's Real Estate Registration Department reached QAR 118.81mn. According to the Real Estate Registration Department's, the list of real estate traded for sale included vacant lands, residences, and a residential complex. (Source: The Peninsula)
- Ezdan Holding Group reported financial results for the Q3-22, with a net profit of QAR 321mn in Q3-22 compared to QAR 233.4mn in Q3-21, a 37.5% increase. Earnings per share increased to QAR 0.012 in Q3-22 from QAR 0.009 in Q3-21. (Source: The Peninsula)

Commercial Bank Financial Services (L.L.C.) PO Box 3232, Doha, State of Qatar Tel: +974 4449 5522 Fax: +974 444 19578 البنك التجاري للخدمات المالية (ذ.م.م.) ص.ب ٣٢٣٢، الدوحة، قطر هاتف: ۲۱۵۵ ۹333 3۷۴+ فاكس: ٨٧٥١١ عععة ع٧٤+



October 30, 2022

#### **FX RATES**

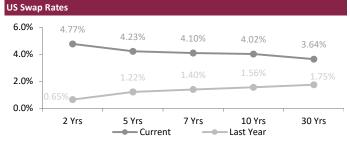
Value	Currencies	Value
0.9993	USD/QAR	3.6415
147.4500	EUR/QAR	3.6390
1.1640	JPY/QAR	0.0247
0.9961	GBP/QAR	4.2387
1.3600	CHF/QAR	3.6558
0.6411	CAD/QAR	2.6776
0.5813	AUD/QAR	2.3346
81.7610	INR/QAR	0.0445
18.5813	TRY/QAR	0.1960
18.1062	ZAR/QAR	0.2011
5.2949	BRL/QAR	0.6877
	0.9993 147.4500 1.1640 0.9961 1.3600 0.6411 0.5813 81.7610 18.5813 18.1062	0.9993 USD/QAR 147.4500 EUR/QAR 1.1640 JPY/QAR 0.9961 GBP/QAR 1.3600 CHF/QAR 0.6411 CAD/QAR 0.5813 AUD/QAR 81.7610 INR/QAR 18.5813 TRY/QAR 18.1062 ZAR/QAR

Source: Refinitiv Eikon

# **INTERBANK OFFERING & US SWAP RATES**

Duration	Overnight	1 Week	1 Month	3 Month	1 Year
LIBOR	3.06	0.08	3.77	4.44	5.37
EURIBOR	(0.65)	0.95	1.21	1.64	2.57
QAIBOR	2.25	2.25	2.35	2.45	2.75
SAIBOR	4.16	4.02	4.87	5.78	6.33
EIBOR	3.13	3.21	3.64	4.10	4.74
BMIBOR	3.87	4.08	4.81	5.22	6.22
KIBOR	1.88	2.63	2.81	3.25	3.94

Source: Refinitiv Eikon



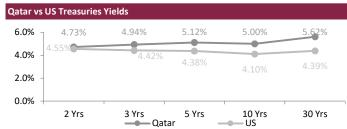
Source: Refinitiv Eikon

## FX Commentary

The USD stabilized in early European trade Friday ahead of the release of key inflation data, the greenback was under pressure this week ahead of the Federal Reserve's Nov. 1-2 policy setting meeting. The US Dollar up 0.2% at 110.75.

The EUR/USD traded up 0.01% at 0.9963 pushing close to parity after sharp losses overnight as the ECB hinted at a less aggressive pace of rate hikes. The GBP/USD went up 0.4% at 1.1610. The USD/JPY traded up 0.8% at 147.45 after the BOJ left unchanged its -0.1% target for short-term interest rates. The USD/CNY traded up 0.4% at 7.2499 as China introduced new COVID measures, increasing uncertainty over the extent of its recovery. The USD/CAD went up 0.3% at 1.3600. The risk-sensitive AUD/USD traded down 0.6% at 0.6411 and the NZD/USD traded down 0.2% at 0.5813.

#### **SOVEREIGN YIELD CURVES & CDS SPREAD**



Source: Refinitiv Eikon, Investing.com

5 Years CDS	Spread	6M Change
US	27.5	12.2
UK	28.0	14.9
Germany	26.2	13.2
France	32.4	8.9
Italy	149.1	31.8
Greece	175.7	33.8
Russia	12,840.2	6,447.9
Japan	30.2	11.7

5 Years CDS	Spread (	6M Change
Turkey	657.6	44.7
Brazil	280.2	53.5
Egypt	1,020.2	277.8
Abu Dhabi	59.8	4.6
Bahrain	282.5	(10.7)
Dubai	119.8	19.8
Qatar	59.8	(0.4)
Saudi Arabia	69.7	16.6

Source: Refinitiv Eikon, worldgovernmentbonds.com

GCC COMPANY RESULTS						
Company Name	Revenues (mn)	YoY (%)	QoQ (%)	Net Profit (mn)	YoY (%)	QoQ (%)
Multiply Group	284.1	NA	6.8	9251.9	NA	9272.8
Qatar General Ins & Reins Co	77.5	7.5	40.9	-3.0	NA	NA
Alimtiaz Investment Group Co	5.3	-14.5	-24.2	-1.2	NA	NA
Zahrat Al Waha for Trading Co	171.5	3.6	-6.9	NA	NA	NA
Borouge	1674.1	NA	NA	304.2	NA	NA
East Pipes Integrated Co Ind	303.1	NA	47.1	9.2	NA	48.0
Saudi Automotive Services Co	2240.5	96.4	8.5	NA	NA	NA
United International Trans Co	295.4	15.9	27.7	NA	NA	NA
Saudi Telecom Co	16468.0	4.7	-2.8	3541.0	21.1	24.8
Saudi Investment Bank	NA	NA	NA	550.0	100.5	71.5
Arabian Cement Co	240.6	7.9	4.2	NA	NA	NA
Aldar Properties	2713.4	30.0	1.6	556.7	17.6	-30.8
National Marine Dredging Co	2526.5	19.7	26.7	300.0	11.1	-11.2
Saudi Vitrified Clay Pipe Co	20.1	-0.4	57.6	NA	NA	NA
Mannai Corporation	1198.5	5.4	-14.6	421.7	479.9	621.4
Ajman Bank	169.5	16.9	13.5	37.7	33.4	-8.1

Source: Refinitiv Eikon; Note: All figures are in local currency

البنك التجاري للخدمات المالية (ذ.م.م.) ص.ب ٢٣٣٣، الدوحة، قطر هاتف: ٩٧٤ ع٩٧٤ + فاكس: ٩٧٧٨ ع٩٧٤ +



October 30, 2022

# QSE MAIN FINANCIAL INDICATORS (as on 27th October 2022)

Company   (%)   (%)   (%)   (R)		Dividend Yield	P/B Ratio	P/E Ratio	EPS	BV/Share	Stock Price	
ORB	Company	(%)			(QR)			Company
Comm. Bank of Cytarr   2.65   1.00   12.05   0.50   5.95   6.04   12.05   10.00   1	QNB					• • • •		QNB
Comm. Bank of Cytarr   2.65   1.00   12.05   0.50   5.95   6.04   12.05   10.00   1	Qatar Islamic Bank	2.38	2.17	15.52	1.42	10.47	24.20	المصرف
Ahil Bank 3,57 1,31 1,489 0,27 2,89 4,00 التولي التولى 1.11 think lislamic Bank 3,30 2,00 18,63 0,59 5,75 11,35 11,35 11,45 1	Comm. Bank of Qatar	2.65	1.00	12.05	0.50	5.95	6.04	
الدالي التالي ا	Doha Bank	3.41	0.48	9.16	0.23	4.60	2.20	بنك الدوحة
الدالي التالي ا	Ahli Bank	3.57	1.31	14.89	0.27	2.89	4.00	الاهلى
Rayan (4.42 1.48 26.19 0.22 3.20 3.84 (كاركار) (Zhar First Bank (DCC) 0.00 1.27 6.49 0.20 0.72 1.22 (DCC LAB) (National Leasing 0.00 0.66 44.80 0.004 1.35 0.90 5.59 1.76 (A4) 0.00 0.147 7.65 5.01 0.25 0.176 (A4) 0.00 0.147 7.65 5.01 0.25 0.176 (A4) 0.00 0.147 7.65 5.01 0.25 0.00 0.05 0.05 0.05 0.05 0.05 0.05	Intl. Islamic Bank	3.30	2.00	18.63	0.59	5.75	11.35	
National Leasing   0.00   0.66   44.80   0.04   1.35   0.90   5.59   1.76   2.59   1.76   2.79   1.76   2.79   1.76   2.79   2.70   2	Rayan	4.42	1.48	26.19	0.22	3.20	3.84	الريان
العلم المعادل	Qatar First Bank (QFC)	0.00	1.27	6.49	0.20	0.72	1.22	الأول QFC
מוצרים (1958   1.55   0.73   122.62   0.02   0.93   0.65   1.54   1.55   1.48   1.55   1.57   5.46   1.55   1.5	National Leasing	0.00	0.66	44.80	-0.04	1.35	0.90	الاجارة
Imma	Dlala	0.00	1.47	26.95	0.10	2.59	1.76	دلالة
Banks   Financial Services   2.96   1.59   14.83   0.69   4.73   1.74   1.74   1.75	Qatar Oman	1.55	0.73	122.62	0.02	0.93	0.65	قطروعمان
الله المعادلة المعاد	Inma	0.92	2.03	27.70	0.11	2.57	5.46	إنماء
الطبية المراجعة المعادلة المع	Banks & Financial Services	2.96	1.59	14.83	0.69	4.73		البنوك والخدمات المالية
Salam International   0.00   0.56   13.88   0.05   1.36   0.77   السلام   Medicare   3.55   1.92   24.31   0.28   3.66   7.04   1.94   1.57	Zad Holding Company	3.54	3.49	26.33	0.69	5.60	17.49	زاد
Medicare   3.55   1.92   24.31   0.28   3.66   7.04   7.04   7.06   7	Qatar German Co. Med	0.00	5.12	141.06	0.01	0.28	1.52	الطبية
Cinema         1.74         1.57         87.09         0.03         2.24         3.45         السينيا (Stafe Fuel         4.03         2.05         17.92         0.98         9.09         18.85         2.07         1.54         2.72         0.61         4.07         1.54         2.72         0.61         4.61         7.75         1.54         2.72         2.72         1.74         9.01         1.54         2.72         2.72         1.72         0.61         4.81         7.37         1.720	Salam International	0.00	0.56	18.88	0.05	1.36	0.77	السلام
المعادلة العالم ال	Medicare	3.55	1.92	24.31	0.28	3.66	7.04	الرعاية
المرابع المرا	Cinema	1.74	1.57	87.09	0.03	2.24	3.45	
المرابع المرا	Qatar Fuel	4.03	2.05	17.92	0.98	9.09	18.85	قطر للوقود
المراق	Widam	0.00	1.87	0.00	-0.37	1.54	2.72	
المراق	Mannai Corp.	4.07	1.61	74.89	0.61	4.81	7.37	مجمع المناعي
البنا العلم المنافق المنافق العلم المنافق العلم المنافق العلم المنافق العلم المنافق المنافق العلم العلم المنافق العلم المنافق العلم المنافق العلم المنافق العلم العلم المنافق العلم المنافق العلم المنافق العلم الع	Al Meera			18.09	0.98		17.20	
المنافرة العلم المنافرة المنا	Baladna	3.33	1.36	34.54	0.07	1.19	1.59	
National Cement Co.   6.54   0.98   13.15   0.34   4.67   4.59   14.50   14	Consumer Goods & Services	3.87	1.93	19.38	0.34	3.50		الخدمات والسلع الاستهلاكية
Industries Qatar   Canal	Ind. Manf. Co.	3.40	0.97	10.09	0.29	3.57	3.53	التحويلية
The Investors   0.00   1.45   29.23   0.03   0.92   1.84   1.84   1.84   1.44   17.98   17.98   1.95   1	National Cement Co.	6.54	0.98	13.15	0.34	4.67	4.59	الاسمنت
The Investors   0.00   1.45   29.23   0.03   0.92   1.84   1.84   1.84   1.44   17.98   17.98   1.95   1	Industries Qatar	6.31	2.37	10.10	1.34	6.53	15.85	صناعات قطر
Aamal       4.35       0.93       20.47       0.05       1.25       1.15       آسالية التعالى التعالى المعالى ا					0.03			المستثمرين
Gulf International         0.00         0.98         15.10         0.03         1.75         1.81         الخليج الدولية           Mesaieed         4.89         1.65         14.92         0.15         1.36         2.25         1.84           Inmustries         0.00         1.45         29.23         0.03         0.92         1.84         1.64           GAMCO         4.89         1.36         8.17         0.15         1.14         1.64         1.66           Industrials         5.47         1.83         11.15         0.37         2.63         1.76         1.76         1.76         1.74         1.64         1.66         1.76         1.74         1.66         1.76         1.74         1.66         1.76         2.63         1.75         1.74         1.74         1.76         1.74         1.74         1.76         1.74         1.76         1.74         1.74         1.76         1.72         2.73         2.72         1.72         1.74         1.74         1.74         1.74         1.74         1.74         1.74         1.74         1.74         1.74         1.74         1.74         1.74         1.74         1.74         1.74         1.74         1.74         1.74 <td>Electricity &amp; Water</td> <td>4.45</td> <td>1.48</td> <td>14.46</td> <td>1.33</td> <td>10.74</td> <td>17.98</td> <td>كهرياء وماء</td>	Electricity & Water	4.45	1.48	14.46	1.33	10.74	17.98	كهرياء وماء
Mesaieed     4.89     1.65     14.92     0.15     1.36     2.25       Investment Holding     0.00     1.45     29.23     0.03     0.92     1.84	•	4.35		20.47	0.05	1.25		- 19
Mesaieed         4.89         1.65         14.92         0.15         1.36         2.25           Investment Holding         0.00         1.45         29.23         0.03         0.92         1.84	Gulf International	0.00	0.98	15.10	0.03	1.75	1.81	
المكود ا	Mesaieed	4.89	1.65		0.15	1.36	2.25	_
المكود ا	Investment Holding	0.00						استثمار القابضة
Industrials         5.47         1.83         11.15         0.37         2.63           Qatar Insurance         4.65         0.77         11.98         0.16         3.40         2.15           Doha Insurance         5.93         0.86         10.89         0.15         2.38         2.02           General Insurance         0.00         0.33         22.48         0.11         5.86         1.92           Alkhaleej Takaful         2.75         1.28         17.36         0.16         2.07         2.72         2.81           Islamic Insurance         4.57         3.16         13.15         0.57         2.83         8.75         3.91           QLM         4.36         3.31         18.62         0.30         1.77         5.04         9.00         1.00         1.00         0.00         1.77         5.04         9.00         1.00         1.00         0.02         2.47         1.00         1.00         1.00         0.02         2.47         1.11         1.43         1.43         1.40         1.00         1.00         1.00         1.00         1.00         1.00         1.00         1.00         1.00         1.00         1.00         1.00         1.00         1.00	•	4.89			0.15		1.64	قامكو
Doha Insurance   5.93   0.86   10.89   0.15   2.38   2.02   1.92   1.94   1.95   1.	Industrials							الصناعات
General Insurance     0.00     0.33     22.48     0.11     5.86     1.92     العامة       Alkhaleej Takaful     2.75     1.28     17.36     0.16     2.07     2.72     1.28       Islamic Insurance     4.57     3.16     13.15     0.57     2.83     8.75     8.75       QLM     4.36     3.31     18.62     0.30     1.77     5.04     0.04       QLM     4.36     3.31     18.62     0.30     1.77     5.04     0.04       Insurance     4.61     0.80     0.00     0.22     2.47     0.00     0.22       United Dev. Company     3.86     0.46     14.21     0.09     3.11     1.43     1.43       Barwa     5.12     0.64     11.88     0.29     5.36     3.42     3.42     9.30       Ezdan Holding     0.00     1.00     218.77     0.00     1.22     1.25     3.42     1.25     1.25     1.25     1.25     1.26     0.85     0.84     1.26     0.24     1.26     0.85     0.84     1.26     0.24     1.26     0.24     1.26     0.24     1.26     0.24     1.26     0.24     1.26     0.24     1.26     0.24     1.26     0.24     1.28	Qatar Insurance	4.65	0.77	11.98	0.16	3.40	2.15	قطر
العامة العلاجة العلاجة العلاجة العلاجة العلاجة العلاجة العلائي العامة العلاجة	Doha Insurance	5.93	0.86	10.89	0.15	2.38	2.02	الدوحة
الأساركمية العلاقة ال	General Insurance	0.00	0.33	22.48	0.11	5.86	1.92	-
الأسلامية العلمية الع	Alkhaleej Takaful	2.75	1.28	17.36	0.16	2.07	2.72	الخليج التكافلي
التأمين البتامين 3.86 المتحدة للتنمية 3.87 المتحدة 3.88 المتحدة 3.89 المتحدد 3.89 الم	•	4.57	3.16	13.15	0.57	2.83	8.75	
التأمين البتامين 3.86 المتحدة للتنمية 3.87 المتحدة 3.88 المتحدة 3.89 المتحدد 3.89 الم	QLM	4.36	3.31	18.62	0.30	1.77	5.04	كيو إل إم
المتحدة للتنمية على المتحدة للتنمية على المتحدة للتنمية على المتحدة للتنمية المتحدة للتنمية على المتحدة المتحددة ال						2.47		
Barwa     5.12     0.64     11.88     0.29     5.36     3.42     3.42       Ezdan Holding     0.00     1.00     218.77     0.00     1.22     1.25     1.25       Mazaya     0.00     0.97     0.00     -0.21     0.85     0.84     1.25       Meal Estate     3.76     0.60     14.65     0.04     1.86     0.00     0.00       Ooredoo     3.23     1.25     12.02     0.01     6.63     9.30     Ooredoo       Vodafone Qatar     3.65     1.49     15.08     0.08     1.09     1.65     0.00     1.05       Telecoms     3.33     1.43     11.30     0.19     3.47     0.00     1.05     1.04       Qatar Navigation     2.86     0.75     12.96     0.64     12.96     10.50     1.05     1.04       Oulf warehousing Co     2.35     1.15     10.61     0.38     3.53     4.25     0.25       Nakilat     2.96     2.05     15.11     0.24     1.58     4.05     0.05       Transportation     2.89     1.32     13.89     0.32     3.52     3.52							1.43	
Ezdan Holding     0.00     1.00     218.77     0.00     1.22     1.25     1.25       Mazaya     0.00     0.97     0.00     -0.21     0.85     0.84     مزايا       Real Estate     3.76     0.60     14.65     0.04     1.86     0.04     1.86       Ooredoo     3.23     1.25     12.02     0.01     6.63     9.30     Ooredoo       Vodafone Qatar     3.65     1.49     15.08     0.08     1.09     1.65     1.65     1.65       Telecoms     3.33     1.43     11.30     0.19     3.47     1.05     1.04     1.04     1.05     1.05     1.04     1.04     1.05     1.05     1.04     1.05     1.05     1.04     1.05 <th< td=""><td>. ,</td><td></td><td>0.64</td><td></td><td>0.29</td><td>5.36</td><td></td><td>يروة</td></th<>	. ,		0.64		0.29	5.36		يروة
Mazaya     0.00     0.97     0.00     -0.21     0.85     0.84     مزايا       Real Estate     3.76     0.60     14.65     0.04     1.86     9.30     Ooredoo       Ooredoo     3.23     1.25     12.02     0.01     6.63     9.30     Ooredoo       Vodafone Qatar     3.65     1.49     15.08     0.08     1.09     1.65     0.04       Vodafone Qatar     3.33     1.43     11.30     0.19     3.47     0.04     10.50     0.04     <	Ezdan Holding							
Real Estate     3.76     0.60     14.65     0.04     1.86     1.86       Ooredoo     3.23     1.25     12.02     0.01     6.63     9.30     Ooredoo       Vodafone Qatar     3.65     1.49     15.08     0.08     1.09     1.65	•	0.00	0.97		-0.21	0.85	0.84	
Ooredoo     3.23     1.25     12.02     0.01     6.63     9.30     Ooredoo       Vodafone Qatar     3.65     1.49     15.08     0.08     1.09     1.65     9.30     Ooredoo       Vodafone Qatar     3.65     1.49     15.08     0.08     1.09     1.65					0.04			العقارات
Vodafone Qatar     3.65     1.49     15.08     0.08     1.09     1.65     1.65       Telecoms     3.33     1.43     11.30     0.19     3.47     1.05     1.05       Qatar Navigation     2.86     0.75     12.96     0.64     12.96     10.50       Gulf warehousing Co     2.35     1.15     10.61     0.38     3.53     4.25       Nakilat     2.96     2.05     15.11     0.24     1.58     4.05       Transportation     2.89     1.32     13.89     0.32     3.52							9.30	
Telecoms     3.33     1.43     11.30     0.19     3.47     11.50     11.50       Qatar Navigation     2.86     0.75     12.96     0.64     12.96     10.50     10.50       Gulf warehousing Co     2.35     1.15     10.61     0.38     3.53     4.25     4.25       Nakilat     2.96     2.05     15.11     0.24     1.58     4.05     4.05       Transportation     2.89     1.32     13.89     0.32     3.52								
Qatar Navigation     2.86     0.75     12.96     0.64     12.96     10.50       Gulf warehousing Co     2.35     1.15     10.61     0.38     3.53     4.25       Nakilat     2.96     2.05     15.11     0.24     1.58     4.05       Transportation     2.89     1.32     13.89     0.32     3.52								
Gulf warehousing Co     2.35     1.15     10.61     0.38     3.53     4.25       Nakilat     2.96     2.05     15.11     0.24     1.58     4.05       Transportation     2.89     1.32     13.89     0.32     3.52							10.50	
Nakilat     2.96     2.05     15.11     0.24     1.58     4.05       Transportation     2.89     1.32     13.89     0.32     3.52	•							
Transportation 2.89 1.32 13.89 0.32 3.52	Ü							
•							55	
								, J

Source: Refinitiv Eikon; Note: The above-mentioned indicators were calculated according to the latest reliable financial data.

## **DISCLAIMER**

It is understood that any opinions expressed by Commercial Bank Financial Services or its affiliates as to the commentary, market information, and future direction of prices of specific securities reflects the views of the individual analyst who issued them, and not necessarily represent the views of Commercial Bank Financial Services or its affiliates in any way. In no event shall CBFS or its affiliates have any liability for any direct or indirect losses incurred in connection with any decision made, action or inaction taken by any party in reliance upon the information provided in this materials or for any delays, inaccuracies, errors in, or omissions of the said information.



Contact: Commercial Bank Financial Services Dealing Room +974 - 44495050 www.cbfin.ga